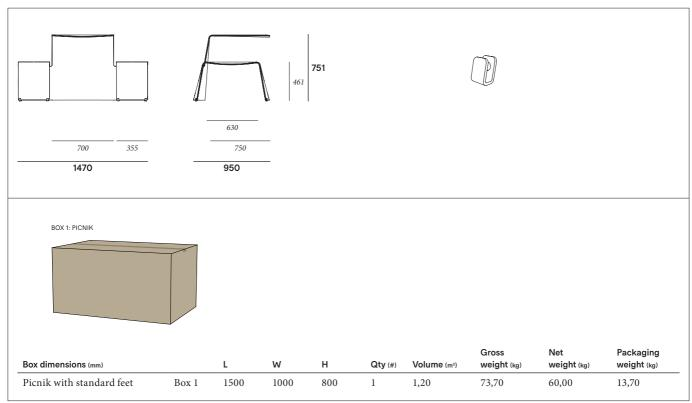


With standard feet With floor fastening With protective feet





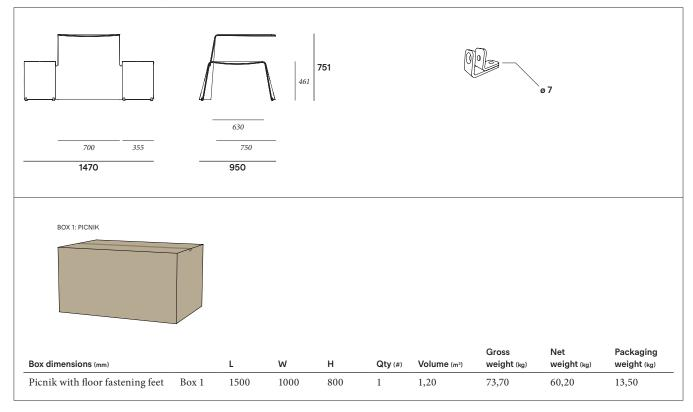
Picnik with standard feet



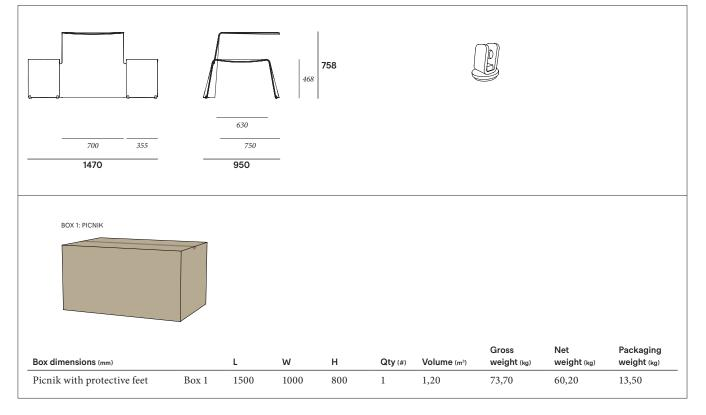
extremis[®]

The content of this document, in particular the mentioned models, is protected by copyrights and/or design rights. The present document and its content is communicated to you for information purposes only. Any partial or total reproduction or any other use without our prior written permission is strictly prohibited. This technical sheet remains subject to possible changes. All dimensions are in mm, unless mentioned otherwise. Extremis is not responsible for the errors in the documentation of products. All measurements are approximate and are provided for informational purposes only.

Tech sheet 20200127 Picnik with floor fastening feet



Picnik with protective feet



Materials	Key facts	Thickness	thickness	Density	In/outdoor	Water	fastness	retarding
		mm	micron					
Structured powder- coated aluminium	 A technique of applying dry paint to a part Electrostatically charged and sprayed onto the object Placed in an oven and powder particles melt and coalesce to form a continuous film More scratch-resistant than non structured powder-coating 	10	50 - 100	2,70 10 ³ kg/m ³	Outdoor & indoor	n.a.	Very good: colour can fade to some extent when exposed to UV	NEN-EN 13501-1 A2-s1*

Layer

* NEN-EN13501-1 A2-s1

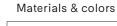
Satisfying the same criteria as class B for the SBI-test according to EN 13823. In addition, under conditions of a fully developed fire these products will not significantly contribute to the fire load and fire growth.

Structured powder-coating*

UV colour

Flame

	Structured powder-coated
*Subject to change, check price list or www.extremis.com	



Warnings 🖄

General

- Do not use any sharp tools to open the packaging.
 We strongly advise against using power tools.
 Tripping hazard, mind your step.
- Do not put out cigarettes on the table.
- Not grafitti proof.

Applications

well as outdoor.

- Do not leave children unattended whilst playing on the table.
- To avoid danger of suffocation, keep plastic bags away from babies and children.
- · Colours can differ over years and from batch to batch.

Product

- Do not drag the table, but carry it with minimum 2 people.
- Anchoring the product has to be done by qualified

- people.For anchoring: use suitable bolts or screws from a specialized store depending on the material your terrace is made of.
- There are protective feet for indoor use.
- Stackable up to 5 pieces and protect with blankets.
- Always stack the table with 2 people.
- The Picnik tabletop can bear a maximum load of 120 kg.
 Max. 2 people or 160 kg per bench.

Powder-coating

Project: hotel and catering industry,

squares, event venues, schools, ...

- White powder-coating requires more maintenance. • Do not use abrasive scouring powders or scourers as they will scratch the surface.
- · Colour can fade to some extent when exposed to UV.
- Flame retarding NEN-EN13501-1 A2-sl Satisfying

the same criteria as Class B for the SBI-test according to EN13823. In addition, under conditions of a fully developed fire these products will nog significantly contribute to the fire load and fire growth.

· Dark colors can get very hot in sunny weather.

Picnik comes with an optional floor fastening set: four stainless steel feet to be fixed with bolts.



Protective feet

Floor fastening

Picnik comes with optional protective feet for delicate floors: four stainless steel feet with felt to be fixed with bolts.

Good to know

- Also a miniature version of this iconic piece is available in shops.
- Picnik is cut out of one aluminium sheet without any loss of material.



Website

www.extremis.com/picnik

Residential: living room, kitchen, on

F.a.q.

Q: Is it possible to stack the table?

A: It is possible, but as it is quite heavy, it is not so often done. To avoid dammage, use blankets.

terraces, patios or courtyard. Indoor as company terraces, public spaces,

Q: Is it easy to move the table?

A: With two people this is very doable.

Maintenance

Find maintenance instructions at the downloads section of extremis.com for:

POWDER-COATED PARTS

- · White powder-coating obviously requires more maintenance.
- Clean stains with a magic eraser.

